River discharge modelling based on surface flow velocity estimations

A combination of Large-Scale Particle Image Velocimetry and three dimensional discharge modelling

S. Schurer



# Starting /Doing a MSc Thesis &

**Graduation Procedures** 

## Track Water Management

LOW POLDERS AND


**HIGH WATERS** 

DEALING WITH UNCERTAINTIES OF CLIMATE CHANGE IN FUTURE POLDER MANAGEMENT

ŤUDelft Reinier Frölke Sweco 古

18-08-2020

Analysing the development of meltwater networks on Antarctica A casestudy on the Nivlisen ice shelf Geerten van der Zalm




#### Pumping when the wind blows Demand response in the

Dutch delta MSc. thesis T.J.T. van der Heijden 4138236









### Orientation for a topic

## Doing the thesis work /Graduation guide

# Checklist / Procedures

# Orientation for a topic



### Ongoing and completed MSc research 1987-2021

### Water Management website

https://www.tudelft.nl/citg/over-faculteit/afdelingen/watermanagement



See graduation guide Water Management Website Water Management

Highlights:

Composition of the assessment committee: Rules & Guidelines Board of Examiners 2020-2021 Article 23

3 academic staff TUDelft:

- 2 academic staff, including chair, from Citg
- 2 different research groups/sections
- Max 1 researcher (under conditions)

Additional experts are allowed Note: there are more conditions



Highlights:

Meeting the assessment committee:

Start, In between, Green light

!! Stay in touch with the committee !!







OWWN

<u>Start</u>

Highlights:


Not a fixed date Minimum 65 EC's

When the committee approves the proposal

Proposal writing => Course Research skills

**Duration:** 

40 EC = 28 weeks !! The quality counts!!




Highlights:

Thesis with a host organisation

TUDelft website "studentportal /education/masterforms" See "conditions for graduation at a company"

<u>Combined contract company / tudelft</u>
<u>Contract manager TUDelft signs</u>



Are you in their internship program as well ?



Highlights:

#### Completing

Green light meeting:

20 working days before defense, CIE-3 grade >6 doable Finish / submit everything 5 days before defense Defense => Thesis assessment => Diploma



#### Grading

Scientific approach (25%) *Quality of result (25%)* Behavioural skills, such as independence, initiative and communication (20%) *Quality of written presentation (15%) Quality of oral presentation and defense (15%)* 



#### FOKKE & SUKKE

Checklist / Procedures

see checklist graduation Water Resources see checklist graduation Sanitary Engineering Website Water Management

Highlights:

TE UNIVERSITEIT!

**SPA Forms:** 

Website <u>www.tudelft.nl</u>, studentportal, education, master, forms etc.

CIE 0: Procedure Graduation (for the Faculty)

CIE 1: Application start MSc

CIE 2: Form Master Examination Programme CIE 2a: Changes to CIE-2

CIE 3: Application Form MSc degree

### Procedures



checklist graduation Water Resources checklist graduation Sanitary Engineering

Website <u>www.tudelft.nl</u>, studentportal, education, master, forms etc.



CIE 0: Procedure Graduation

CIE 1: Application start MSc >65EC, => SPA-Citg.tudelft.nl

CIE 2: Form Master Examination Programme @start Thesis, sign => Graduation Coordinator CIE 2a: Changes to CIE-2

CIE 3: Application Form MSc degree @Green light, => SPA-Citg.tudelft.nl


### Procedures

checklist graduation Water Resources checklist graduation Sanitary Engineering

Highlights:

Water Resources Department/ Sanitary Engineering :

- Prepare a A4 size document for the WAM website (ongoing MSc research) => send to secretariat
- Participation in Colloquia



Now, on this slide, may I direct your attention to the flashy animation and cool transition effects... because I worked really, really hard on them.

Checklist / Procedures

checklist graduation Water Resources checklist graduation Sanitary Engineering

Highlights:

Don't forget:

Upload thesis report to Central Library

**Education Repository** 



### Procedures

checklist graduation Water Resources checklist graduation Sanitary Engineering

Highlights:

Water Resources Department/ Sanitary Engineering:

- Reserve a room for the defense
- Send announcements, billboards, secretariat, dispuut
- My advise: Try out the defense presentation



*Congratulations, don't forget to return the borrowed equipment, ...Congratulations, don't forget to return the borrowed equipment, ...Congratulations, don't forget to return the borrowed equipment* 

# See all on: website Water Management

**ŤU**Delft

Home Research

Education Staff Vacancies News & Agenda Contact

Management

 $(\mathbf{\mathcal{Q}})$ 

Civiele Techniek en Geowetenschappen > Over de faculteit > Afdelingen > Water Management > Education > Master > Checklists MSc

#### Bachelor

Master

#### Checklist MSc

Available MSc projects Water Management

MSc research Hydrology

MSc research Water Resources Engineering

MSc research Sanitary Engineering / Urban Water Engineering

Veldwerk

**Online Professional Education** 

Marc van Eekeren Reisfonds

### MSc Thesis Water Management, projects, research, checklist

The final educational activity when doing an MSc in Civil Engineering is the graduation project, resulting in an MSc thesis. The graduation project is 40 EC.

Available MSc/BSc projects Water Management

Available MSc/BSc projects Water Management

#### Ongoing and completed MSc research

Examples of ongoing and completed MSc research can found here:

- Hydrology
- Water Resources Engineering
- Sanitary Engineering / Urban Water Engineering

#### Procedures

Details about how to select a topic and the procedure can be found in the following documents:

- Application form Master-defence
- Guide for graduation work Water Management
- Checklist graduation Water Resources
- Checklist graduation Sanitary Engineering
- Checklist graduation Environmental Engineering
- Graduation guide Environmental Engineering
- Graduation procedure starting 1 September 2020

Please note that due to Corona some of the procedures in the checklists and guidelines temporarily

have changed.



#### Have you tried under "TUDelft Water"